Canadian Payroll Tax Update for Navision

January 2006

Versions 2.00 to 3.10

	PLEASE ENSURE TO BACK-UP YOUR
	CURRENT DATABASE PRIOR TO
	PERFORMING ANY IMPORTS OR UPDATES
Information	contained in this document uses version 3.10 as a basis for all instructions and scree shots
Dlagge mete	The following showers are included with the Toy Date Undete Worm De
Control	e: The following changes are included with the Tax Data Update. Your Pall Codes must match the listed Pay Control Codes listed throughout this for the respective records to be automatically updated by the Import Tax Data routine.
	y Control Code that you use is NOT the same as the Pay Controls listed out this document, or if you have modified the Brackets, you will have to manually add the changes shown below.

FEDERAL CHANGES	4
Basic Federal Tax	5
Basic Federal Tax	5
Canada Pension Plan	6
Canada Pension Plan, Employee	6
Canada Pension Plan, Employee (Bonus)	7
Employment Insurance	8
Employment Insurance, Employee	8
Employment Insurance, Employee (Quebec) (NEW – refer to Appendix B)	8
PROVINCIAL CHANGES	10
British Columbia	11
Income Tax Withheld	11
Manitoba	12
Income Tax Withheld	12
New Brunswick	
Income Tax Withheld	13
Northwest Territories	13
Income Tax Withheld	13
Nunavut	14
Income Tax Withheld	
Ontario	
Income Tax Withheld (Step 1)	14
Income Tax Withheld	
Quebec	
Quebec Pension Plan, Employee	
Quebec Pension Plan, Employee (Bonus)	
Saskatchewan	
Income Tax Withheld	
Yukon Territory	
Income Tax Withheld	
APPENDIX A	
Import Instructions	
Using the Import Payroll Control Data periodic activity	
APPENDIX B	
New/Modified Payroll Controls	
EI EE Q (NEW)	
Employment Insurance, Employee	
QPIP EE (NEW)	
QPIP ER (NEW)	
QC TAX (MODIFIED)	34

2.00-3.10 Canadian Payroll Tax Update for Navision – January, 2006
FEDERAL CHANGES
FEDERAL CHANGES

Basic Federal Tax

Basic Federal Tax

Payroll Control Code = BFT

(See Bracket Line Figure BFT1)

Bracket Header:

- \square Name = W/H TABLE,
- \Box Effective Date = 01/01/06,
- \Box Description = T4127(E) Table 1,
- \Box Filing Status Code = N/A
- □ Brackets Type = Withholding

Bracket Line – Figure BFT1



Payroll Control Code = BFT

(See Bracket Line Figure BFT2)

Bracket Header:

- \square Name = **LOWRATE**,
- \Box Effective Date = 01/01/06,
- □ Description = Lowest Tax Rate in Table 1,
- \Box Filing Status Code = N/A
- □ Brackets Type = Tax Credit

Bracket Line – Figure BFT2



Canada Pension Plan

Canada Pension Plan, Employee

Payroll Control Code = CPP EE

(See Bracket Line Figure CPP1)

Bracket Header:

- \square Name = **CPP**.
- \Box Effective Date = 01/01/06,
- □ Description = CPP Rate, incl. CPP Basic Exemption and Ann. Limit,
- \Box Filing Status Code = N/A
- □ Brackets Type = Withholding

Bracket Line - Figure CPP1



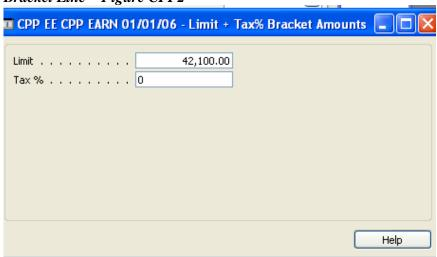
Payroll Control Code = CPP EE

(See Bracket Line Figure CPP2)

Bracket Header:

- \square Name = **CPP EARN**,
- \Box Effective Date = 01/01/06,
- □ Description = CPP Maximum Pensionable Earnings,
- \Box Filing Status Code = N/A
- \Box Brackets Type = Limit + Tax

Bracket Line - Figure CPP2



Canada Pension Plan, Employee (Bonus)

Payroll Control Code = CPP EE BONUS

(See Bracket Line Figure CPP3)

Bracket Header:

- \square Name = **CPP**,
- \Box Effective Date = 01/01/06,
- □ Description = CPP Rate (no CPP Basic Exemption) and Ann. Limit,
- \Box Filing Status Code = N/A
- □ Brackets Type = Withholding

Bracket Line – Figure CPP3



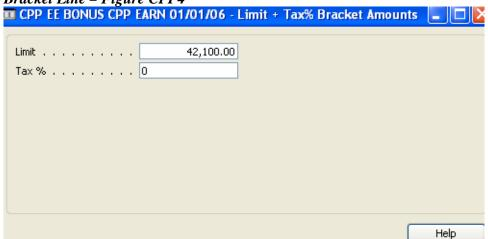
Payroll Control Code = CPP EE BONUS

(See Bracket Line Figure CPP4)

Bracket Header:

- \square Name = **CPP EARN**,
- \Box Effective Date = 01/01/06,
- □ Description = CPP Maximum Pensionable Earnings,
- \Box Filing Status Code = N/A
- \Box Brackets Type = Limit + Tax

Bracket Line – Figure CPP4



Employment Insurance

Employment Insurance, Employee

Payroll Control Code = EI EE

(See Bracket Line Figure EII)

Bracket Header:

- \square Name = **EI LIMIT**,
- \Box Effective Date = 01/01/06,
- □ Description = EI Annual Amount Limit,
- \Box Filing Status Code = N/A
- □ Brackets Type = Withholding

Bracket Line – Figure EI1



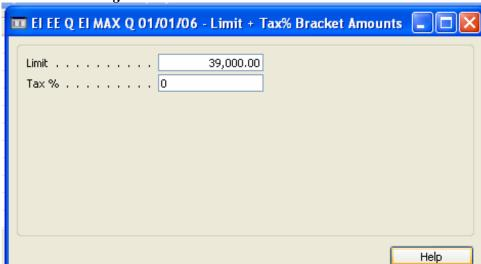
Employment Insurance, Employee (Quebec) (NEW – refer to Appendix B)

Payroll Control Code = EI EE Q

(See Bracket Line Figure EI2)

- \square Name = **EI MAX Q**,
- \Box Effective Date = 01/01/06,
- □ Description = EI Quebec Maximum using Bracket,
- \Box Filing Status Code = N/A
- \Box Brackets Type = Limit + Tax%

Bracket Line - Figure EI2



Payroll Control Code = EI EE Q

(See Bracket Line Figure EI3)

Bracket Header:

- □ Name = EIW/HQ,
- \Box Effective Date = 01/01/06,
- □ Description = EI Withholding Quebec Employee,
- \Box Filing Status Code = N/A
- □ Brackets Type = Withholding

Bracket Line - Figure EI3



,1011 1 W.1 O punit 101		·/, = · · ·		
PRO	VINCIA	L CHA	NGES	
7 710	V 11 V C 11		11025	

British Columbia

Income Tax Withheld

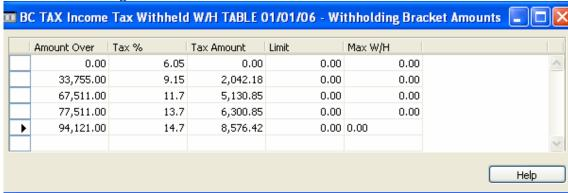
Payroll Control Code = BC TAX

(See Bracket Line Figure BC1)

Bracket Header:

- \square Name = W/H TABLE,
- \Box Effective Date = 01/01/06,
- □ Description = British Columbia Tax Table (TONI),
- \Box Filing Status Code = N/A
- □ Brackets Type = Withholding

Bracket Line – Figure BC1

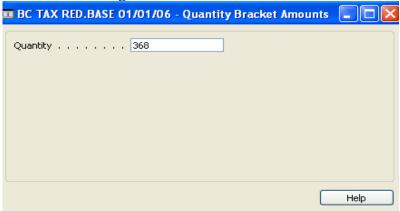


Payroll Control Code = BC TAX

(See Bracket Line Figure BC2)

- \square Name = **RED.BASE**,
- $\Box \quad \text{Effective Date} = 01/01/06,$
- □ Description = British Columbia Tax Reduction Base,
- \Box Filing Status Code = N/A
- □ Brackets Type = Quantity

Bracket Line - Figure BC2



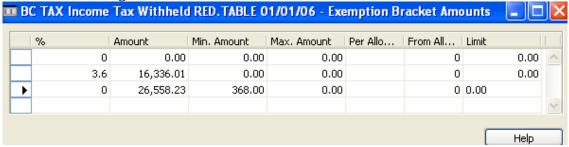
Payroll Control Code = BC TAX

(See Bracket Line Figure BC3)

Bracket Header:

- \square Name = **RED.TABLE**,
- \Box Effective Date = 01/01/06,
- □ Description = British Columbia Tax Reduction Table,
- \Box Filing Status Code = N/A
- □ Brackets Type = Exemption

Bracket Line – Figure BC3



Manitoba

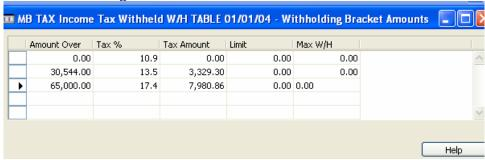
Income Tax Withheld

Payroll Control Code = MB TAX

(See Bracket Line Figure NB1)

- \square Name = **W/H TABLE**,
- \Box Effective Date = 01/01/06,
- □ Description = Manitoba Tax Table (TONI),
- \Box Filing Status Code = N/A
- □ Brackets Type = Withholding

Bracket Line - Figure MB1



New Brunswick

Income Tax Withheld

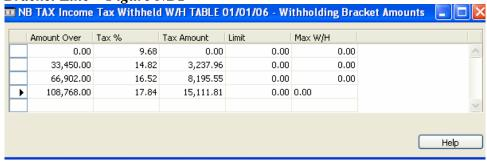
Payroll Control Code = NB TAX

(See Bracket Line Figure NB1)

Bracket Header:

- \square Name = **W/H TABLE**,
- \Box Effective Date = 01/01/06,
- □ Description = New Brunswick Tax Table (TONI),
- \Box Filing Status Code = N/A
- □ Brackets Type = Withholding

Bracket Line – Figure NB1



Northwest Territories

Income Tax Withheld

Payroll Control Code = NT TAX

(See Bracket Line Figure NT1)

- \square Name = **W/H TABLE**,
- \Box Effective Date = 01/01/06,
- □ Description = NWT Tax Table (TONI),
- \Box Filing Status Code = N/A

□ Brackets Type = Withholding

Bracket Line - Figure NT1



Nunavut

Income Tax Withheld

Payroll Control Code = NN TAX

(See Bracket Line Figure NN1)

Bracket Header:

- \square Name = **W/H TABLE**,
- \Box Effective Date = 01/01/06,
- □ Description = Nunavut Tax Table (TONI),
- \Box Filing Status Code = N/A
- □ Brackets Type = Withholding

Bracket Line – Figure NN1



Ontario

Income Tax Withheld (Step 1)

Payroll Control Code = ON TAX 1

(See Bracket Line Figure ON1)

- \square Name = **W/H TABLE**,
- \Box Effective Date = 01/01/06,
- □ Description = Ontario Tax Table (TONI),

- \Box Filing Status Code = N/A
- □ Brackets Type = Withholding

Bracket Line – Figure ON1



Payroll Control Code = ON TAX 1

(See Bracket Line Figure ON2)

Bracket Header:

- \square Name = **SURTAX**,
- \Box Effective Date = 01/01/06,
- □ Description = Ontario Surtax,
- \Box Filing Status Code = N/A
- □ Brackets Type = W/H Deduction

Bracket Line - Figure ON2



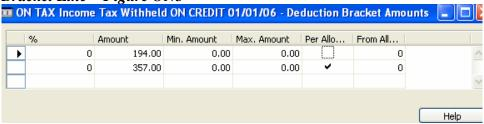
Income Tax Withheld

Payroll Control Code = ON TAX

(See Bracket Line Figure ON3)

- \square Name = **ON CREDIT**,
- \Box Effective Date = 01/01/06,
- □ Description = Ontario Tax Credit,
- \Box Filing Status Code = N/A
- □ Brackets Type = Deduction

Bracket Line - Figure ON3



Quebec

Québec Income Tax Withheld

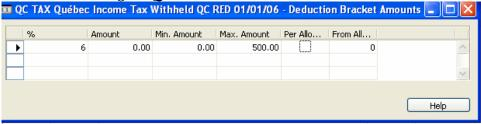
Payroll Control Code = QC TAX

(See Bracket Line Figure QC1)

Bracket Header:

- \square Name = **QC RED**,
- \Box Effective Date = 01/01/06,
- □ Description = QC Taxable Income Reduction,
- \Box Filing Status Code = N/A
- □ Brackets Type = Deduction

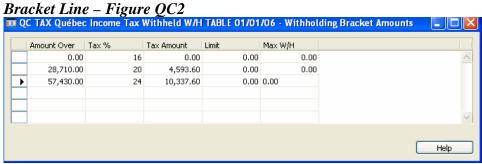
Bracket Line - Figure QC1



$Payroll\ Control\ Code = QC\ TAX$

(See Bracket Line Figure QC2)

- \square Name = **W/H TABLE**,
- \Box Effective Date = 01/01/06,
- □ Description = Chapter 3, Section E Income Tax Table,
- \Box Filing Status Code = N/A
- □ Brackets Type = Withholding



QC Parental Insurance Plan, EE (NEW)

Payroll Control Code = QPIP EE

(See Bracket Line Figure QC3)

Bracket Header:

- \square Name = **OPIP EE**,
- \Box Effective Date = 01/01/06,
- □ Description = QPIP EE Withholding Rate and limit,
- \Box Filing Status Code = N/A
- □ Brackets Type = Withholding

Bracket Line – Figure QC3

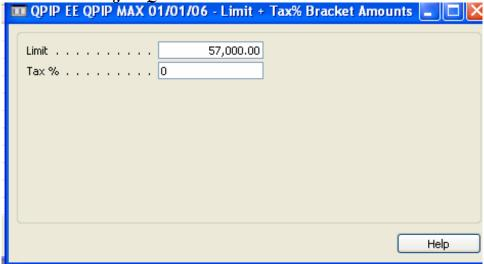


Payroll Control Code = QPIP EE

(See Bracket Line Figure QC4)

- \square Name = **QPIP MAX**,
- \Box Effective Date = 01/01/06,
- □ Description = QPIP Maximum using Bracket,
- \Box Filing Status Code = N/A
- \Box Brackets Type = Limit + Tax%

Bracket Line – Figure QC4



QC Parental Insurance Plan, ER (NEW)

Payroll Control Code = QPIP ER

(See Bracket Line Figure QC5)

Bracket Header:

- \square Name = **QPIP ER**,
- \Box Effective Date = 01/01/06,
- □ Description = QPIP ER Withholding Rate and limit,
- \Box Filing Status Code = N/A
- □ Brackets Type = Withholding

Bracket Line – Figure QC5

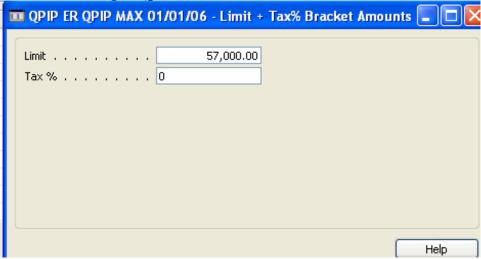


Payroll Control Code = QPIP ER

(See Bracket Line Figure QC6)

- \square Name = **QPIP MAX**,
- \Box Effective Date = 01/01/06,
- □ Description = QPIP Maximum using Bracket,
- \Box Filing Status Code = N/A
- \Box Brackets Type = Limit + Tax%

Bracket Line - Figure QC6



Quebec Pension Plan, Employee

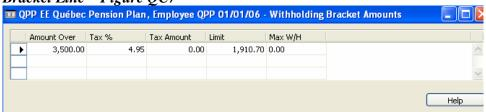
Payroll Control Code = QPP EE

(See Bracket Line Figure QC7)

Bracket Header:

- \square Name = **QPP**,
- \Box Effective Date = 01/01/06,
- □ Description = QPP Rate, incl. QPP Basic Exemption and Ann. Limit,
- \Box Filing Status Code = N/A
- □ Brackets Type = Withholding

Bracket Line – Figure QC7

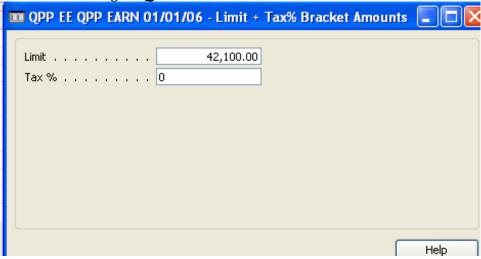


Payroll Control Code = QPP EE

(See Bracket Line Figure QC8)

- \square Name = **QPP EARN**,
- \Box Effective Date = 01/01/06,
- □ Description = QPP Maximum Pensionable Earnings,
- \Box Filing Status Code = N/A
- \Box Brackets Type = Limit + Tax

Bracket Line - Figure QC8



Quebec Pension Plan, Employee (Bonus)

Payroll Control Code = QPP EE BONUS

(See Bracket Line Figure QC9)

Bracket Header:

- \square Name = **QPP**,
- \Box Effective Date = 01/01/06,
- □ Description = QPP Rate (no QPP Basic Exemption) and Ann. Limit,
- \Box Filing Status Code = N/A
- □ Brackets Type = Withholding

Bracket Line – Figure QC9

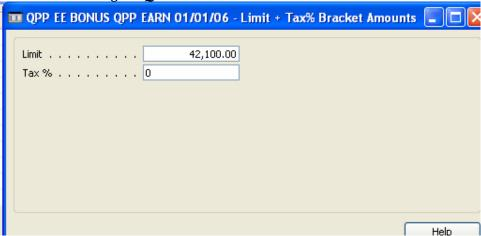


Payroll Control Code = QPP EE BONUS

(See Bracket Line Figure QC10)

- \square Name = **QPP EARN**,
- \Box Effective Date = 01/01/06,
- □ Description = QPP Maximum Pensionable Earnings,
- \Box Filing Status Code = N/A
- \Box Brackets Type = Limit + Tax

Bracket Line - Figure QC10



Saskatchewan

Income Tax Withheld

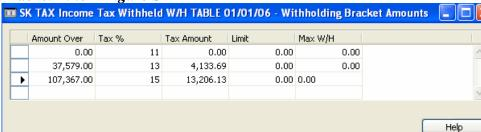
Payroll Control Code = SK TAX

(See Bracket Line Figure SK1)

Bracket Header:

- \square Name = **W/H TABLE**,
- \Box Effective Date = 01/01/06,
- □ Description = Saskatchewan Tax Table (TONI),
- \Box Filing Status Code = N/A
- □ Brackets Type = Withholding

Bracket Line - Figure SK1



Yukon Territory

Income Tax Withheld

Payroll Control Code = YT TAX

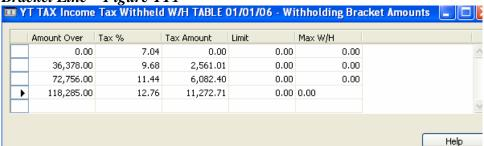
(See Bracket Line Figure YT1)

Bracket Header:

 \square Name = **W/H TABLE**,

- \Box Effective Date = 01/01/06,
- □ Description = Yukon Tax Table (TONI),
- \Box Filing Status Code = N/A
- □ Brackets Type = Withholding

Bracket Line - Figure YT1



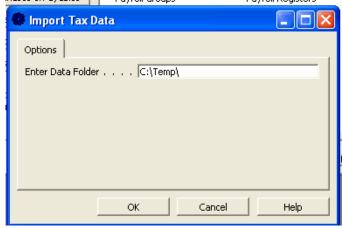
0-3.10 Canadian Payroll	Tax Update for	or Navision – Ja	nuary, 2006		 	
		APP	ENDIZ	X A		

Import Instructions

Using the Import Payroll Control Data periodic activity

- 1. Extract the import files contained in the 200-310CAControlDatX.zip to a folder on your network or your local hard drive.
- 2. Extract the files contained in the ...TaxDat.zip file that corresponds to your existing Navision Version. (i.e. 200-310CATaxDat.zip)
- 3. Open Navision to the Payroll Main Menu.
- 4. Select "Periodic Activities>>Update Tax Data..."
- 5. Enter the path to the data file extracted in step 2 (See Import Tax Data Figure 1)
- 6. Click "OK" on the Import Payroll Control Data form:

Import Tax Data - Figure 1 (example only)



2.00-3.10 Canadian Payroll Tax Update for Navision – January, 2006
ADDENDINA
APPENDIX B

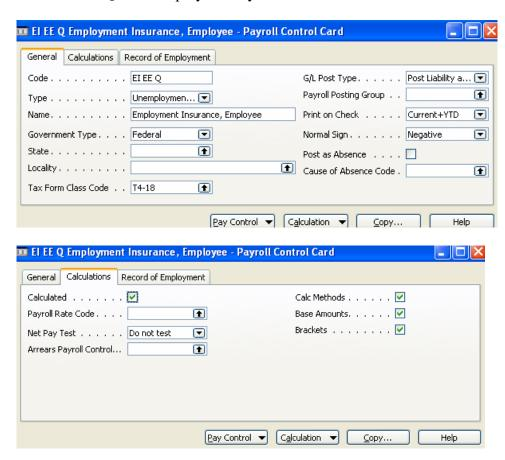
New/Modified Payroll Controls

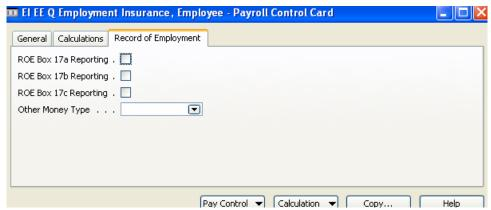
The following section contains screen shots depicting the setup of new Federally and/or Provincially regulated Payroll Controls.

EI EE Q (NEW)

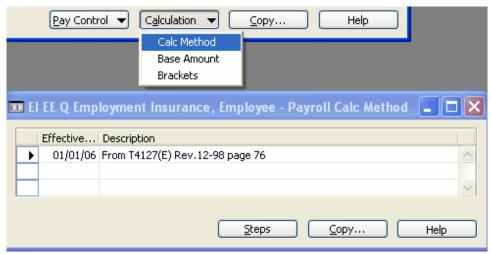
Employment Insurance, Employee

This control was created in order to allow for an new reduced rate granted to residents of Quebec. Your Quebec Employees will use this control in place of the existing EI EE control. Non-Quebec employees may continue to use the EI EE control.

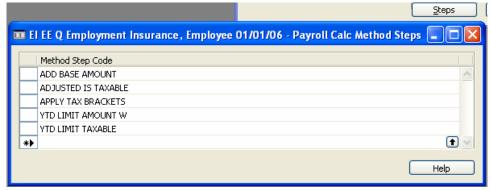




From the Payroll Control card choose Calculation>Calc Method



From the Payroll Calc Method form choose "Steps" Add the Method Steps in the order illustrated below.



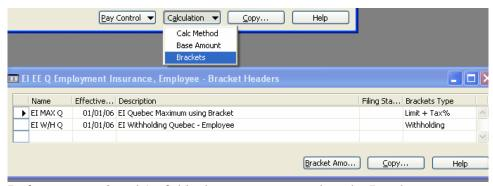
Exit from the Payroll Calc Method Steps form and the Payroll Calc Method form. From the Payroll Control card choose Calculation>>Base Amounts and fill in the fields as illustrated below.



Note: Not all customers use the same base amount filters. Please check with your customers to see which controls are subject to this tax.

Exit from the Payroll Base Amounts form.

From the Payroll Control card choose Calculation>>Brackets and fill in the fields as illustrated below.

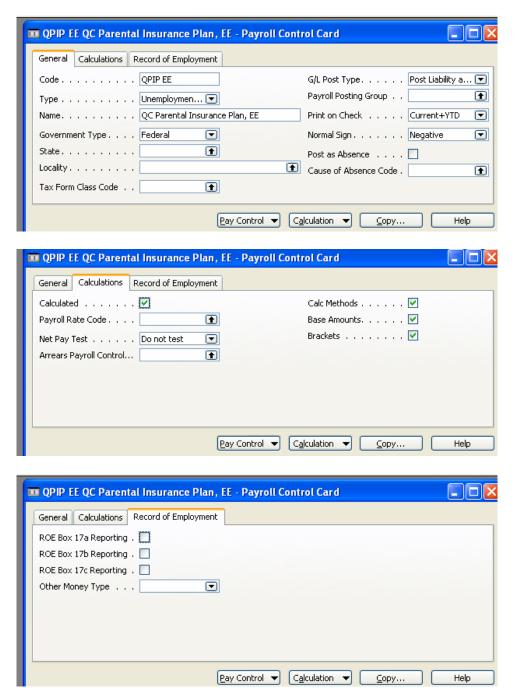


Refer to pages 8 and 9 of this document to complete the Bracket setup

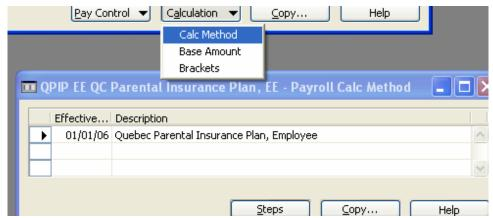
OPIP EE (NEW)

QC Parental Insurance Plan, EE

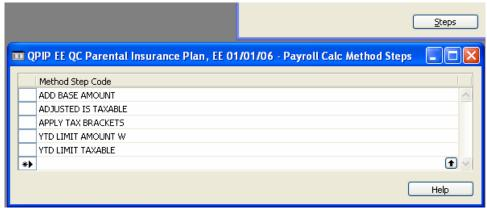
This control was created in order to comply with the introduction of a Parental Insurance Plan in the province of Quebec. You are required to withhold additional taxes from your Quebec Employees using this control. Non-Quebec employees are not required to have this control.



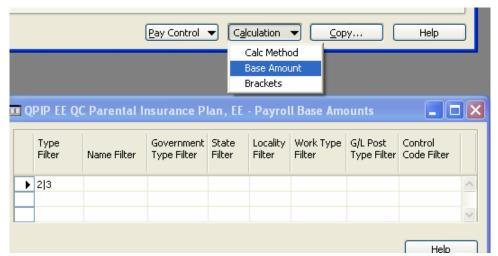
From the Payroll Control card choose Calculation>Calc Method



From the Payroll Calc Method form choose "Steps" Add the Method Steps in the order illustrated below.



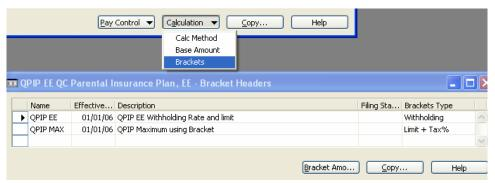
Exit from the Payroll Calc Method Steps form and the Payroll Calc Method form. From the Payroll Control card choose Calculation>>Base Amounts and fill in the fields as illustrated below.



Note: Not all customers use the same base amount filters. Please check with your customers to see which controls are subject to this tax.

Exit from the Payroll Base Amounts form.

From the Payroll Control card choose Calculation>>Brackets and fill in the fields as illustrated below.



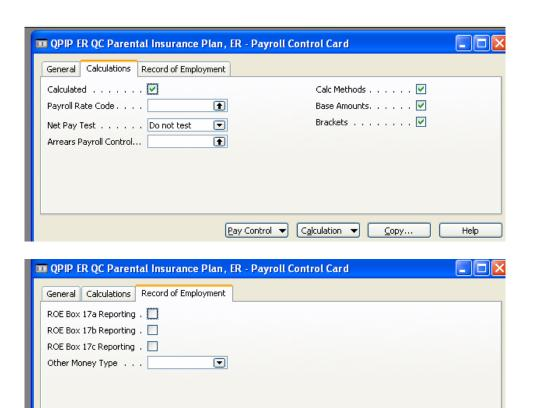
Refer to pages 17 and 18 of this document to complete the Bracket setup

QPIP ER (NEW)

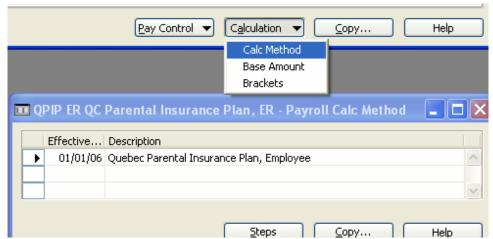
QC Parental Insurance Plan, ER

This control was created in order to comply with the introduction of a Parental Insurance Plan in the province of Quebec. Employers are required to make contributions based on Quebec Employee earnings using this control. Non-Quebec employees are not required to have this control.



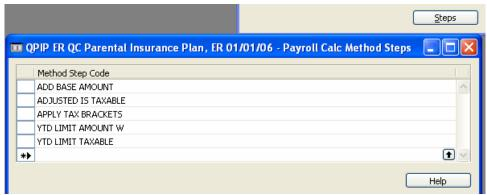


From the Payroll Control card choose Calculation>Calc Method

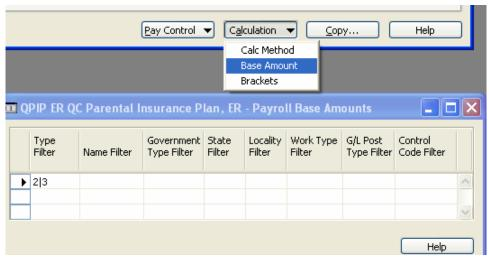


Pay Control ▼ Calculation ▼ Copy...

From the Payroll Calc Method form choose "Steps" Add the Method Steps in the order illustrated below.



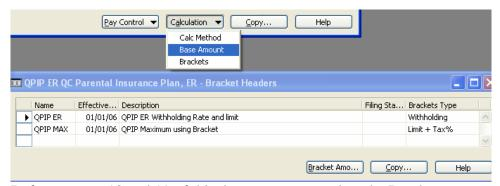
Exit from the Payroll Calc Method Steps form and the Payroll Calc Method form. From the Payroll Control card choose Calculation>>Base Amounts and fill in the fields as illustrated below.



Note: Not all customers use the same base amount filters. Please check with your customers to see which controls are subject to this tax.

Exit from the Payroll Base Amounts form.

From the Payroll Control card choose Calculation>>Brackets and fill in the fields as illustrated below.



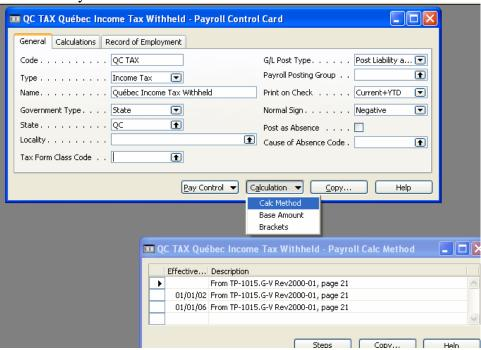
Refer to pages 18 and 19 of this document to complete the Bracket setup

QC TAX (MODIFIED)

Québec Income Tax Withheld

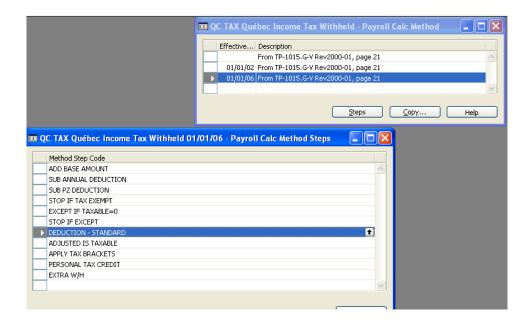
A new arrangement of method steps is required to incorporate the new 6% Reduction in Taxable Income for the purpose of Quebec Income Tax calculations.

From the Payroll Control card choose Calculation>>Calc Method



Copy Calc Method line for 01/01/02 and specify the new effective date of 01/01/06 when prompted.

With the new Calculation Method highlighted, select the Steps button and insure your steps appear as follows.



Changes:

 Method Step DEDUCTION - STANDARD inserted as step 7 to further reduce the Taxable Income stored in the Adjusted Column by the amounts specified in the new QC RED Bracket (Refer to pages 16 and 17 of this document for the QC RED bracket details)

Equation performed by DEDUCTION – STANDARD:

[(Adjusted Amount) Pay Periods] Bracket %

Pay Periods

If result in numerator is greater than the Max Amount in the Bracket then numerator becomes Bracket Max Amount.